

## ABRIDGED REPORT

IMPORTANT: 790 congregated cases were removed from analysis on 02-Jun-2020. These cases are not included in projections.

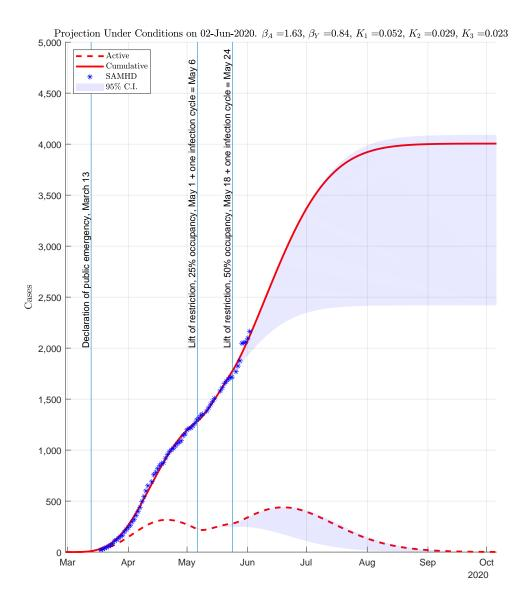
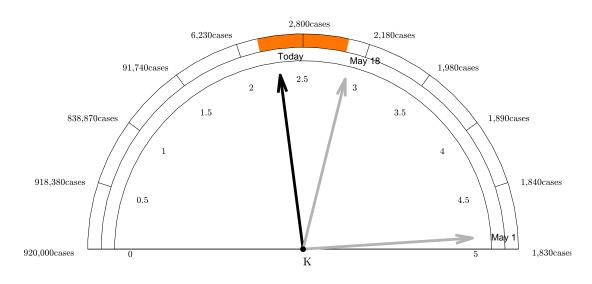


Figure 0.0-1: IMPORTANT: 790 congregated cases were removed from analysis on 02-Jun-2020. These cases are not included in projections. File: SanAntonio02-Jun-2020-EVOLUTION



## Case Projection by Risk Coefficient $\mathbf K$



 ${\bf Colored\ annular\ wedge\ represents\ confidence\ interval\ for\ projected\ number\ of\ cases.\ Color\ represents\ hazard.}$ 

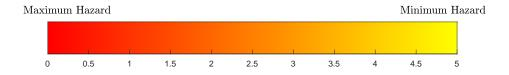


Figure 0.0-2: File: SanAntonio02-Jun-2020-INDICATOR-K3