

## ABRIDGED REPORT

IMPORTANT: 856 congregated cases were removed from analysis on 11-Jun-2020. These cases are not included in projections.

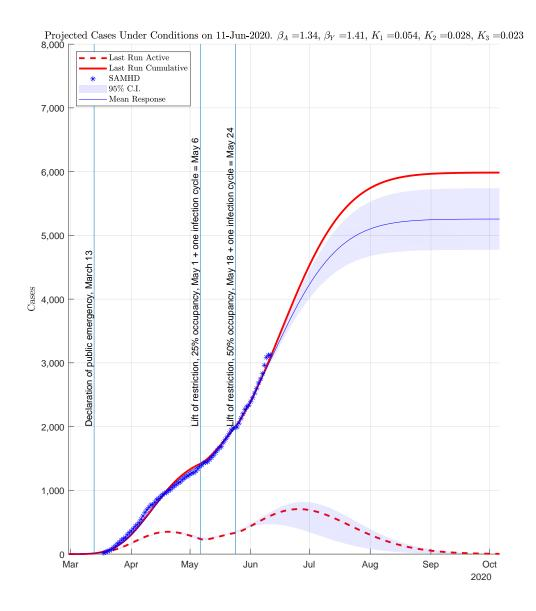
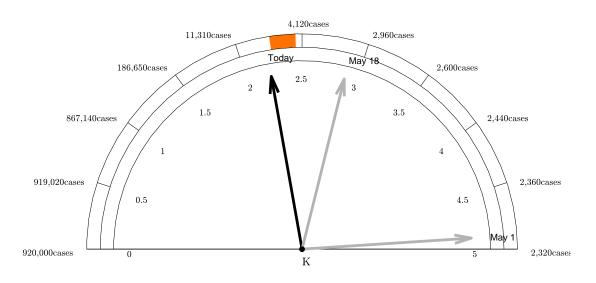


Figure 0.0-1: IMPORTANT: 856 congregated cases were removed from analysis on 11-Jun-2020. These cases are not included in projections. File: SanAntonio11-Jun-2020-EVOLUTION



## Case Projection by Risk Mitigation Coefficient K



Colored annular wedge representes confidence interval for projected number of cases. Color represents hazard.

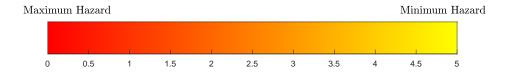


Figure 0.0-2: File: SanAntonio11-Jun-2020-INDICATOR-K3